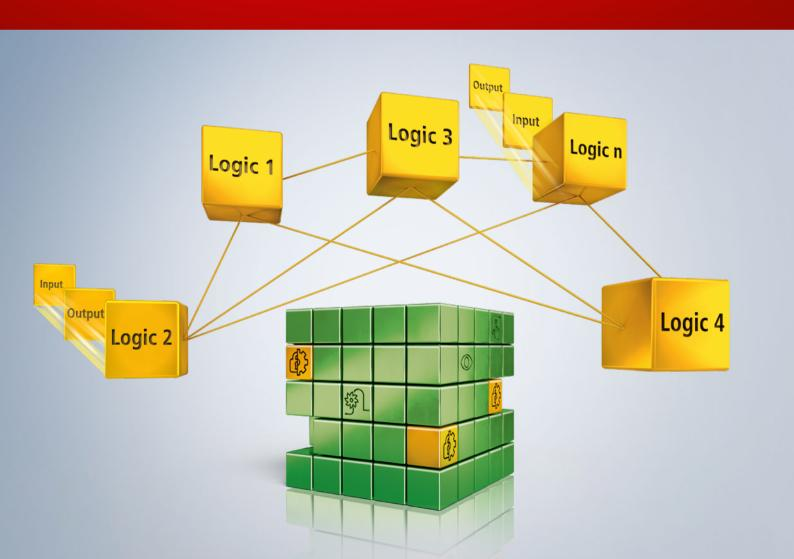
## **BECKHOFF** New Automation Technology

# Highly scalable, highly modular: safe automation with TwinSAFE



# TwinSAFE integrates automation and safety on one platform

# A winning edge with Beckhoff Control:

- all functions on one platform
- high-performance control solution
- high-performance EtherCAT fieldbus
- modular and scalable



# A winning edge with Beckhoff Safety:

- system-integrated safety functionality
- free choice of architecture
- comprehensive safety expertise
- open communication



Industrial PC

Beckhoff implements open automation systems on the basis of PC-based control technology – including safety.



Motion



#### Safety and non-safety are converging

As a specialist for PC-based control, Beckhoff enables especially simple implementation of all required safety standards through direct integration into the Beckhoff control system. This is based on a comprehensive, highly scalable and modular automation portfolio, extending to all components from IPC to I/O, motion and software. All functionalities can be integrated into the overall control system with this portfolio – from HMI to measurement technology, IoT, vision, PLC and motion through to safety. Safety can therefore be integrated seamlessly with considerably reduced effort, because machine builders

are gaining access to a uniform tool base and hardware platform. System integration can be realised in all application areas with TwinSAFE, effectively ending the historically strict separation of "safety" and "non-safety". At the same time, TwinSAFE impresses through ultimate flexibility and scalability. All safety features can be integrated in any conceivable machine architecture – from stand-alone control to compact control and the "traditional" solution through to distributed control and software-based control, which allows even the most complex requirements to be fulfilled. End users can therefore obtain a complete safety package tailored to their needs, while

unnecessary costs for overdimensioned safety solutions are avoided. Machine builders and users will benefit from the extensive and long-standing safety expertise provided by Beckhoff. The full wealth of safety know-how is available in-house with Beckhoff and is drawn on for customers in every individual TwinSAFE solution. The focus is on the principle of openness, as is typical of Beckhoff technology. On the one hand, the safe communication protocol Safety over EtherCAT (FSoE, Fail Safe over EtherCAT) is internationally certified and on the other hand there are no restrictions regarding transmission media.

## Your winning edge through complete integration:

- consistency: everything from one sourceconnectivity: all information is available
- connectivity: all information is available in one integrated system
- adaptability: modularity and scalability allow simple adaptation to current and future requirements

2 BECKHOFF New Automation Technology We reserve the right to make technical changes. We reserve the right to make technical changes.

We reserve the right to make technical changes.

We reserve the right to make technical changes.

BECKHOFF New Automation Technology 3

# Complete: the right solution in all application areas



#### Engineering

With the TwinCAT Safety Editor and other additional tools, TwinSAFE provides resources for creating an optimum safety solution intuitively and flexibly.



#### Control

High-performance TwinSAFE safety controllers are available in all form factors to support every type of safety application.



Similarly to the standard I/Os, safe input and output modules are available in the most varied granularity to allow optimum adaptation to any individual requirements.



TwinSAFE - the cross-sectional solution

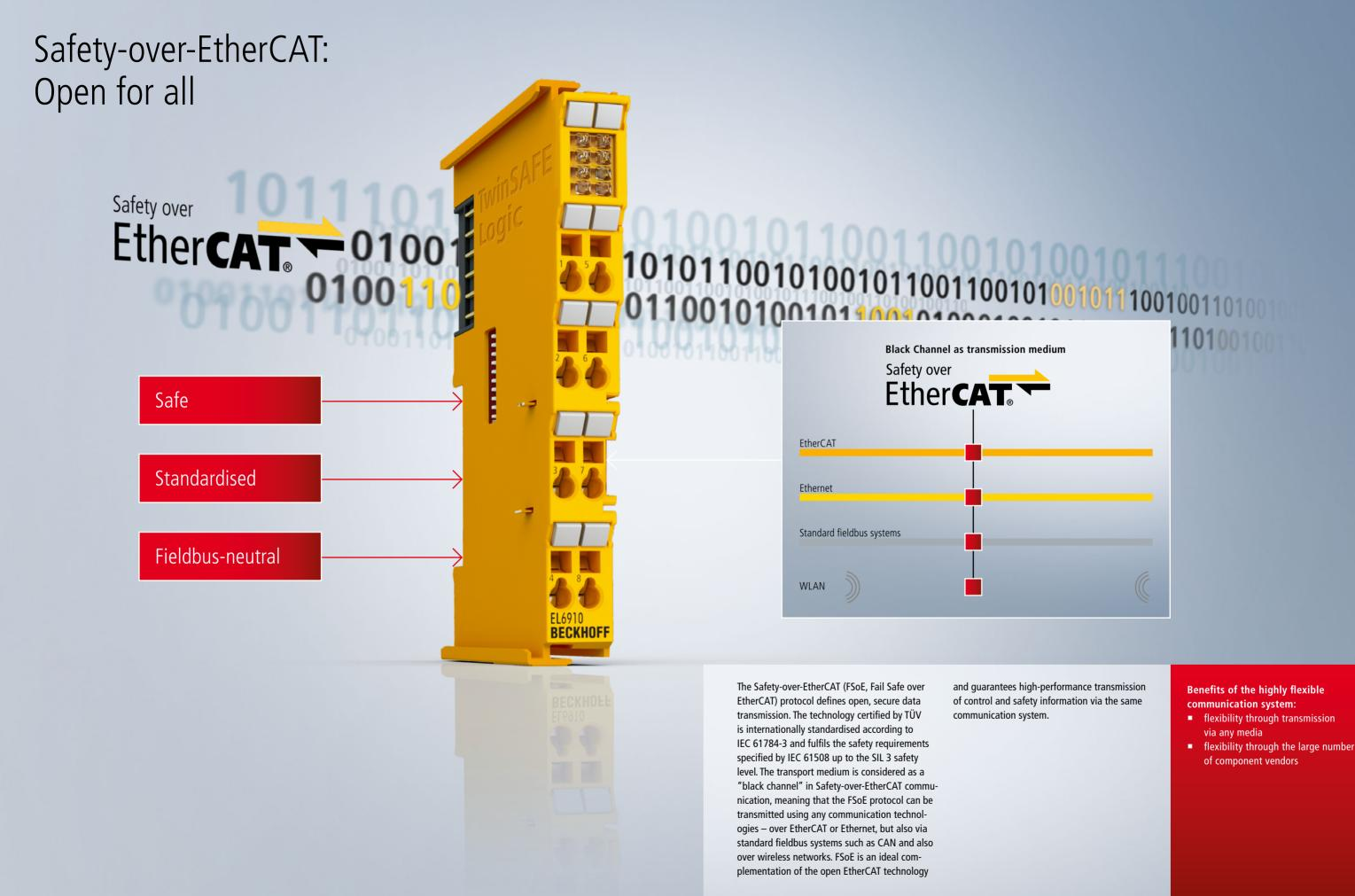
Non-safety related automation technology from Beckhoff can essentially be divided into four categories, that is, IPC (control), I/O (input and output), motion (drive technology) and automation (software). These components can be used to realise the most comprehensive range of automation tasks. As the complexity of non-safety related control functions continues to grow, the requirements with respect to safety technology are increasing in the same way. Modern safety technology therefore covers a very broad range of tasks, with appropriate safety solutions required in all areas of automation. TwinSAFE offers the right solution in all application areas. A broad range of components equipped with TwinSAFE Logic means full freedom in terms of choosing an architecture for the safety application at hand. In terms of I/O components, the TwinSAFE system offers an appropriate choice of safe input, output and mixed components, allowing the solution to be easily adapted to the specific requirements. The broad range of TwinSAFE components for all requirements includes the EtherCAT Terminals for control cabinet installation, the EtherCAT Box modules for use directly in the field and the EtherCAT plug-in modules for use in series machines.

In the area of drive technology, too, solutions are scarcely conceivable any more without safety functionality. Beckhoff has therefore integrated safety functionalities in its drive solutions early on, both into standard and compact drive technology.

In the area of engineering, the safety and non-safety tools from Beckhoff have already merged, enabling a universal configuration and programming of all applications. With a graphical editor, the TwinCAT Safety Editor simplifies the implementation of safety applications by means of certified function blocks. A certified application manual makes the engineering process even more straightforward from conceptual design through to realisation.

#### Flexible implementation of safety solutions with TwinSAFE:

- comprehensive software support
- high-performance safety controllers in various form factors
- safety components for different environmental conditions
- safety components in the most diverse granularities for optimum adaptability




We reserve the right to make technical changes.

## TwinSAFE: Logic in all components











With the introduction of the new Logic generation (from EL6910 on), Beckhoff has triggered a revolution in safety technology. The functionality of the TwinSAFE Logic is integrated in all new TwinSAFE components, thus considerably extending the range of potential deployment and application scenarios. TwinSAFE is becoming significantly more flexible in terms of adaption to individual safety requirements of a machine. For example, the integrated TwinSAFE Logic functionality in a digital input component (e.g. EL1918) can be used to selectively preprocess sensor data directly on the component. This preprocessing function can be developed separately and likewise verified and

validated separately. If a central safety controller — central from a safety technology perspective — exists, it therefore only has to process the resulting sensor data. Special knowledge for ensuring proper preprocessing is then no longer needed, reducing the complexity of the centralised safety application and in turn simplifying validation and verification of the centralised safety application. In addition to this "simple" application for preprocessing data, the safety option can also be used, for example, within a multi-axis AX8000 servo system to control a complete axis group from a safety technology perspective, while a central safety controller is used to control the overall axis group.

## Application scenarios of the integrated Logic:

- specific preprocessing of signals directy by input components
- fast local responses through localised safety applications
- efficient and flexible modularisation without additional costs

## Individually scalable: the TwinSAFE architectures

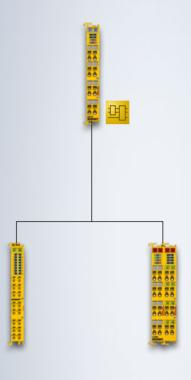
TwinSAFE gives machine builders the possibility to realise the most diverse safety architectures with components in different form factors – from stand-alone control to distributed control, including preprocessing of data directly by I/O terminals, through to system-integrated software-based control for highly complex safety applications. Customers have the benefit of attractively priced, flexible and optimally scalable solutions - and the certainty of being able to meet all safety requirements as needed at all times and in the future, too.



### Stand-alone control

Beckhoff supplies components for the TwinSAFE applications, which can be operated in standalone mode or, in other words, without being connected to an EtherCAT master. A limited local safety application can be realised very easily in this way.


Page 12



## Compact control

In the introduction of the new Logic generation, Beckhoff is supplying every new TwinSAFE component with Logic functionality, just as with the EL6910 before. Single components can be used to realise compact safety applications. Apart from implementing fully functional safety applications, these components can also be used for input data preprocessing directly by the input component, for example.

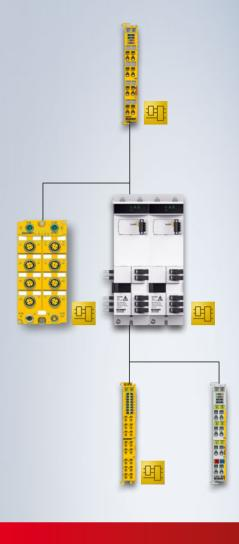
Page 14



We reserve the right to make technical changes

Centralised control solutions correspond to the traditional safety architecture. A dedicated safety controller, which is centralised from a safety technology perspective, communicates with 1...n communication participants. All safety-related data is processed by this central safety controller.

Page 16




## control

The software control architecture uses the TwinCAT Safety PLC, a software-based safety controller, as a central component. This architecture is mainly intended for highly complex safety applications beyond the functional scope of the hardware-based TwinSAFE Logic components, which can only be programmed using function block diagram language.

### Distributed control

TA distributed control architecture allows any desired form of modularisation to be implemented in a safety application. The safety project can be freely distributed across a number of logic-capable components as required. The safety projects assigned to the single components can then be developed, validated and verified independently of each other. Communication between the components complies with user-specified interfaces.

Page 18



Software-based

Page 20



## Compact: TwinSAFE stand-alone controllers





#### EP1957-0022




#### TwinSAFE Logic



Standard control system and I/Os












We reserve the right to make technical changes.



#### TwinSAFE as a stand-alone controller With the rollout of the two components EK1960

and EP1957, TwinSAFE offers a safety solution for compact applications. These devices can be operated in stand-alone mode without connection to the EtherCAT fieldbus. The safety application is realised on the basis of the safe local inputs and outputs. The stand-alone-capable components can of course also be used, as usual, when fully integrated into the overall

# Locally integrated: TwinSAFE compact controllers



# For traditional architectures: centralised safety controllers



# EL6910 TwinSAFE Logic **Standard** control system and I/Os

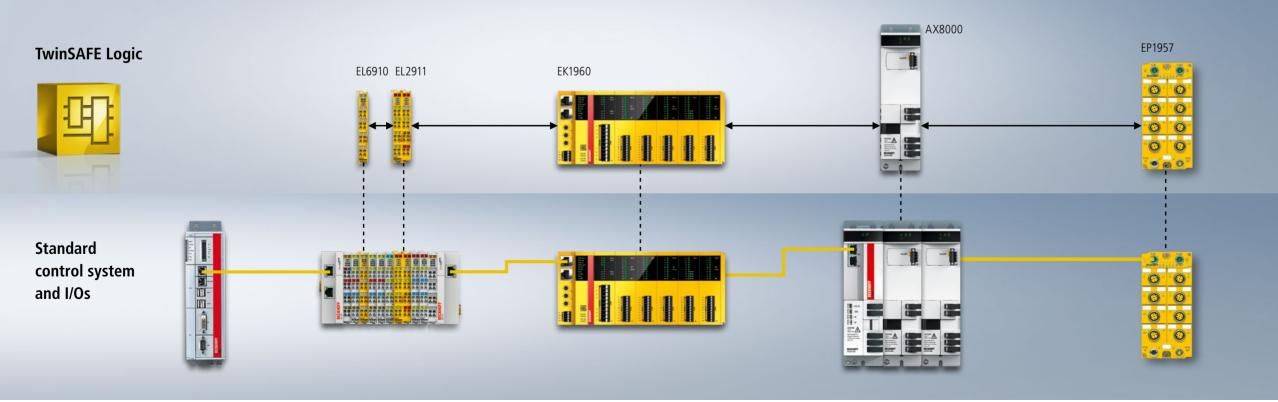
#### TwinSAFE as a central safety controller

TwinSAFE provides dedicated safety controllers, which can be used for centralised control from a safety technology perspective. These devices themselves do not have local inputs and outputs. Instead, communication relationships are established with 1...n safety-related components, and the safe input and output signals are processed in accordance with the user-defined safety application. The architecture in this case corresponds to the traditional architecture of safety applications. In addition to the dedicated safety controllers represented here, all Logic-capable components can of course also be used in context with a conventional architecture.

We reserve the right to make technical changes.

# Stay flexible: freely distributed safety applications





#### TwinSAFE as a distributed system

Through the integration of the TwinSAFE Logic functionality into all new TwinSAFE components, any distribution or modularisation of a safety application can be realised. In contrast to the traditional architecture, not all safety-related input and output signals have to be transmitted for processing to the central safety controller. The options of distributed control means that, from a safety technology perspective, functionally related components can be modelled by a dedicated safety project. If a system involves an AX8000 group with n modules, for example, where each of these n modules also has to execute safety-related drive functions, then, in the traditional approach, these drive functions have to be controlled individually by the central safety controller. Through the principle of distributed control, on the other hand, one of the modules can now be used as a TwinSAFE Logic, which locally takes over the safety-related control of the other TwinSAFE modules in the group.

We reserve the right to make technical changes.

For highly complex safety applications:


more performance with IPC





We reserve the right to make technical changes.

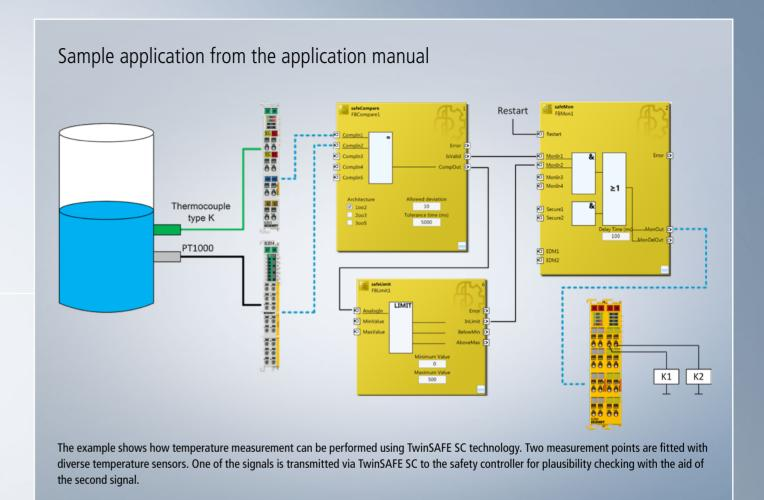




Safety control with the standard IPC: With the introduction of the TwinCAT Safety PLC software, TwinSAFE can leverage the enormous performance of standard Industrial PCs in safety control applications. Using an IPC as a software safety controller, even the most sophisticated safety applications can be executed. With the TwinCAT Safety PLC used in a traditional architecture, the overall system is controlled by a single, centralised device, which realises both the standard functionality and the safety functionality. In contrast to the TwinSAFE hardware components, this safety controller can also be programmed in a standard C derivative with Safety C. This means that safety applications with any level of complexity can be represented. As is typical with TwinSAFE, this architecture can be combined as required with other TwinSAFE architectures.

# For analog safety solutions: TwinSAFE SC





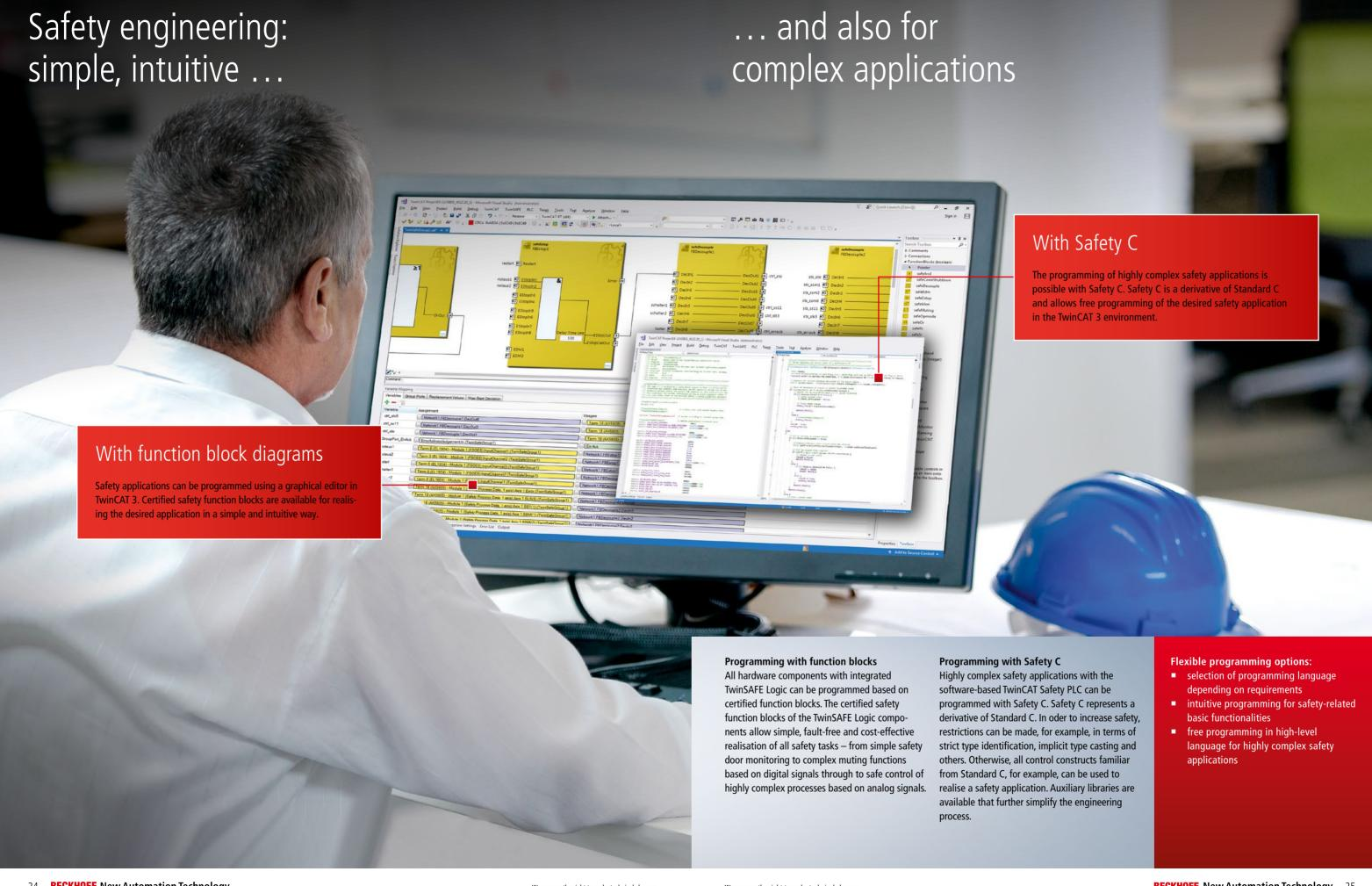
TwinSAFE SC technology (TwinSAFE Single Channel) allows the use of standard signals for safety-relevanttasks in any networks or field-bus systems. EtherCAT I/Os with functions such as analog inputs, angle/path measurement or communication (4...20 mA, incremental encoder, IO-Link, etc.) are extended for this purpose by the TwinSAFE SC function, with the typical signal properties and standard functionalities of the I/O components being preserved. TwinSAFE SC I/Os differ visually from standard I/Os by a yellow stripe on the front of the housing.

TwinSAFE SC technology allows communication via a TwinSAFE protocol. These connections can be distinguished from the usual safe communication over Safety-over-EtherCAT.

The data of the TwinSAFE SC components is routed via a TwinSAFE protocol to the TwinSAFE logic and can be used there in the context of safety-related applications. Detailed examples concerning the correct use of the TwinSAFE SC components and the relevant normative classification, which have been calculated and confirmed by German authorities TÜV SÜD, can be referenced in the TwinSAFE application manual.

#### Benefits of TwinSAFE SC:

- economic use of standard signals in safety applications
- simple expansion of existing systems by safe analog value processing





#### Customizing

The customizing functionality is one of the most significant innovations in the new generation of safety controllers. Safety projects can still be modularly designed, and apart from that the customizing function allows the following operating modes to be configured for each of these modules:

- temporary deactivation
- permanent deactivation
- passivation

These settings along with the corresponding configuration of replacement values for the interfaces between the different modules allow highly complex modular and scalable architectures to be implemented. A single safety project can thus be used for a whole series of machines, for example. When it comes to smaller variants of a machine, the modules not needed in each case can be simply deactivated, which of course is enormously beneficial in terms of development costs as only one safety project has to be developed, validated and verified in compliance with normative requirements. Switching between the various operating modes is possible during runtime.

The Beckhoff engineering provides two different options for this, with the modules being adapted to the current machine requirements either via the TwinCAT 3 development environment or else using the TwinSAFE Loader tool.

#### TwinSAFE Loader

The TwinSAFE Loader is a command line tool that allows a safety project to be customized without TwinCAT 3. For example, modules can be activated and deactivated directly via a custom HMI. On one hand, this means that the TwinSAFE system can be optimally adapted to customer-specific processes. On the other hand, common use cases, such as the commissioning process, can be simplified considerably. With customizing, individual modules of the safety application can be temporarily deactivated for commissioning machine parts and then subsequently reactivated without having to

perform renewed validation and verification of the entire safety application.

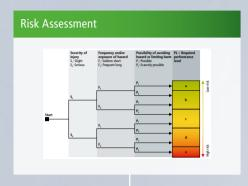
#### Flexibility in application and tooling:

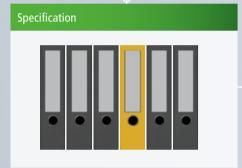
- highly flexible modularisation during runtime through customizing
- preconfiguration of safety applications within CAD tool
- TwinSAFE Loader and TwinSAFE User are user-friendly tools for series production
- TwinSAFE Loader enables modularisation during runtime without the use of TwinCAT 3

26 **BECKHOFF** New Automation Technology We reserve the right to make technical changes. We reserve the right to make technical changes.

## At a glance: the TwinSAFE software workflow

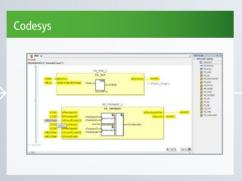
### **Development**





### TwinCAT 3 Safety Editor -TwinCAT 3 Integration -Function Block Diagrams -Safety C





## TC3 XCAD Interface



Plugin for automatic generation of Safety Project



## **Deployment**




Deploy from TwinCAT 3 Engineering

#### TwinSAFE Loader/User



- Customize TwinCAT Safety Deploy TwinCAT Projects without TwinCAT Safety Projects
- Handle User Management without TwinCAT without TwinCAT





### TwinCAT 3 and TwinCAT 2

In the Beckhoff world, a safety application can be implemented either with TwinCAT 2 or 3. Whereas TwinCAT 2 can be used exclusively for the TwinSAFE Logic components EL6900, EL6930 and KL6904, all Logic components with the exception of the KL6904 can be configured with TwinCAT 3.

#### TC3 XCAD Interface

Beckhoff provides the possibility to create a safety application directly within a CAD tool. With the help of the TC3 XCAD Interface, the application can subsequently be converted into a fully functional safety project in TwinCAT 3 to undergo final configuration.

#### Codesys

As an option, the Beckhoff TwinSAFE Logic components can be configured using Codesys Safety.

#### TwinSAFE Loader

The TwinSAFE Loader tool offers a possibility to download a safety project entirely without the TwinCAT engineering environment. It is a command line tool that can be integrated into customer-specific processes. It enables, for example, the loading of TwinSAFE Logic

components during series production without the use of a development environment. Furthermore, TwinSAFE Loader enables an existing system to be customized at runtime. When using TwinSAFE Loader in the context of customer-specific processes, the FMEDA method for risk analysis given in the user manual must always be observed.

#### TwinSAFE User

The TwinSAFE User tool can be used to handle the user administration for a TwinSAFE Logic component. It enables, e.g., to configure the user administration for accessing a TwinSAFE Logic

We reserve the right to make technical changes


component during series production, without using a development environment.


#### Flexible workflow support:

- comprehensive support during the engineering process
- free choice of development tool
- various deployment possibilities for different requirements




# Simplified implementation: the application manual





# Calculation of safety parameters




The calculation of safety parameters is explained

transparently and in detail for every safety function to

enable easy adjustment to any modified usage of the

# Identification of safety category



Detailed description for determining the correct safety category.

#### Application manual

safety function.

To simplify the design of safety functions,
Beckhoff has made the TwinSAFE application
manual available for download via the company
website. The user-friendly manual contains a
compilation of sample applications for TwinSAFE
with a collection of widely used safety functions.
Each sample shows the interconnection of the
hardware components and the corresponding
mapping inside the safety application itself, i.e.
the implementation with the help of pre-certified
function blocks and the parameterisation of input
and output components. For further support
the verification of the respective safety level as

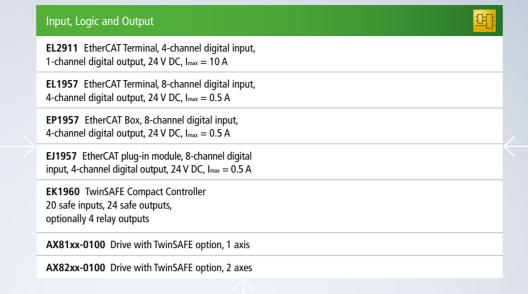
confirmed by the TÜV SÜD authority is executed for each sample, so that the samples can either be adopted 1:1 or adapted very simply to specific application requirements.

## Comprehensive support in conceptual design and implementation:

- continuously expanded collection of relevant application examples
- best-possible support to enable correct implementation of safety applications
- simple adaptation to modified applications through detailed documentation of the safety acceptance

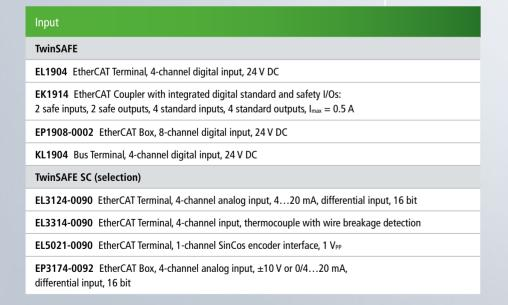
# Highly modular: the TwinSAFE product portfolio

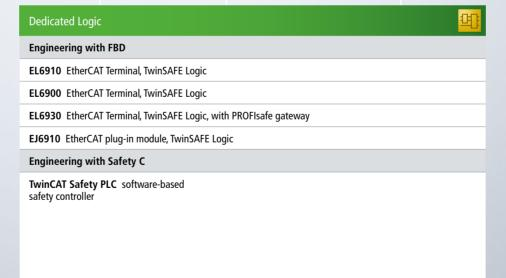




Input and Logic	塱
EL1918 EtherCAT Terminal, 8-channel digital input, 24 V DC	
EP1918 EtherCAT Box, 8-channel digital input, 24 V DC	
EJ1914 EtherCAT plug-in module, 4-channel digital input, 24 V DC	
EJ1918 EtherCAT plug-in module, 4-channel digital input, 24 V DC	

Logic and Output EL2912 EtherCAT Terminal, 2-channel digital output, 24 V DC, Imax = 2.3 A EJ2914 EtherCAT plug-in module, 4-channel digital output, 24 V DC, Imax = 0.5 A EJ2918 EtherCAT plug-in module, 8-channel digital output, 24 V DC, Imax = 0.5 A **KL6904** Bus Terminal, 4-channel digital output, 24 V DC,  $I_{max} = 0.5 A$ 



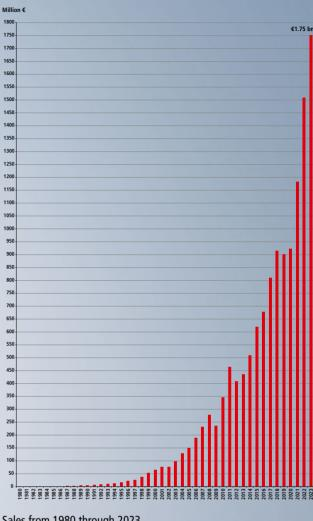


Output	
I/O	
EL2904 EtherC	AT Terminal, 4-channel digital output, 24 V DC, I <sub>max</sub> = 0.5 A
	CAT Coupler with integrated digital standard and safety I/Os: safe outputs, 4 standard inputs, 4 standard outputs, $I_{max} = 0.5 \text{ A}$
KL2904 Bus Te	rminal, 4-channel digital output, 24 V DC, I <sub>max</sub> = 0.5 A
Motion	
AX5000 Digita	l Compact Servo Drives
AX5801-0200	TwinSAFE drive option card, up to 40 A, STO, SS1
AX5805-0000	TwinSAFE drive option card, up tos 40 A, STO, SS1, SS2, SOS, SLS, SDI
AX5806-0000	TwinSAFE drive option card, up to 60 A, STO, SS1, SS2, SOS, SLS, SDI

For detailed information on our products please see here **www.beckhoff.com/TwinSAFE** 

## Globally available: Beckhoff safety expertise





Sales from 1980 through 2023. Status: March 2024

#### Beckhoff - New Automation Technology

Beckhoff implements open automation systems based on PC Control technology for more than 35 years. The product range covers Industrial PCs, I/O and Fieldbus Components, Drive Technology and automation software. For all areas of application, product series are available that can be used as separate components or integrated into a complete and seamless control system.

The Beckhoff "New Automation Technology" philosophy represents innovative control and automation solutions that are used worldwide in a wide variety of different applications and industries, ranging from CNC-controlled machine tools and wind turbines to intelligent building automation.

#### Worldwide presence on all continents

The worldwide presence of Beckhoff in >75 countries ensures fast service and support for globally operating customers in their local language. Moreover, geographical proximity helps us develop an in-depth understanding of the technical challenges our customers are faced with around the world.

#### **Beckhoff Automation at a glance**

- 2023 global sales: €1.75 billion (+16 %)
- Headquarters: Verl, Germany
- Managing owner: Hans Beckhoff
- Employees worldwide: 5,500
- Engineers: 2,000
- Subsidiaries/representative offices worldwide: 40
- Sales offices in Germany: 23
- Representatives worldwide: > 75

▶ www.beckhoff.com

Headquarters distributor

Headquarters

Subsidiary



Integrate your winning edge in safety with PC-based control:

▶www.beckhoff.com/twinsafe

#### **Beckhoff Automation GmbH & Co. KG**

Hülshorstweg 20 33415 Verl Germany

Phone: +495246963-0 info@beckhoff.com www.beckhoff.com

Beckhoff®, TwinCAT®, EtherCAT®, EtherCAT G®, EtherCAT G10®, EtherCAT P®, Safety over EtherCAT®, TwinSAFE®, XFC®, XTS® und XPlanar® are registered trademarks of and licensed by Beckhoff Automation GmbH. Other designations used in this publication may be trademarks whose use by third parties for their own purposes could violate the rights of the owners.

© Beckhoff Automation GmbH & Co. KG 04/2024

The information provided in this brochure contains merely general descriptions or characteristics of performance which in case of actual application do not always apply as described or which may change as a result of further development of the products. An obligation to provide the respective characteristics shall only exist if expressively agreed in the terms of contract.